
The 40th Congress of the Scandinavian Sarcoma Group

The 12th meeting of the Scandinavian Sarcoma Group for Nurses & Physiotherapists



April 26–28, 2022 Tampere

Conference venue



Solo Sokos Hotel Torni Tampere

Preface

We all have been waiting eagerly for a time in which a sense of normality is restored, and we could meet each other again face to face. We are grateful that this time has finally come, and we wish all members of the Scandinavian Sarcoma Group (SSG) and external guests welcome to our 40th Congress in Tampere, Finland, 26th-28th of April 2022. We are excited to announce the participation of several excellent invited speakers from various European countries.

The meeting will begin with a workshop on desmoid tumors arranged by SSG together with EURACAN. The participants will get the opportunity to hear about the various diagnostic and therapeutic challenges of this disease and discuss some difficult cases.

Basic research, diagnostics, and treatment of bone- and soft tissue sarcoma will be extensively covered throughout the meeting.

A session will be dedicated to immunotherapy, with a focus on why it has not been as effective in sarcomas as in other cancers and how to learn from that when designing new immunotherapy trials in sarcomas.

There will also e a dedicated session on the management of benign soft tissue and bone tumors.

As a new feature, we will dedicate a session to give young Nordic PhD students from all disciplines to present their PhD projects. The idea is not (only) to present completed and finished projects but also projects in the process of being written to create discussions, generate ideas and help the young researchers liaise with other researchers and may be expand their projects and create future collaborations.

Another new feature is inviting representatives from patient advocacy groups in Scandinavia to register and attend the events of the congress and meet members and board members.

Additionally, we will pay attention to pediatric sarcomas with a dedicated lecture about fusion sarcomas in the pediatric group and two radiotherapy lectures describing both external beam and brachytherapy in the pediatric group.

The nurses- and physiotherapists program will focus on next generation communication and holistic approach in managing sarcoma patients.

Many of the sessions will be joint sessions between physicians, scientists, nurses, and physiotherapists. A collaboration between these groups is important for the development of new treatment strategies for sarcoma patients.

All of this could not have been possible without the support from the various sponsors and the efforts of organizing committee. We wish to thank them all and hope that you will find the conference inspiring and take the opportunity to meet, network and discuss future collaborative work.

We wish you an enjoyable and memorable stay in Tampere!

Akmal Safwat

Chairman for the Scandinavian Sarcoma Group

Program responsible

SSG Board:

Akmal Safwat, Thomas Baad-Hansen, Jukka Kanerva, Lotta Våde, Hans Kristian Haugland, Panagiotis Tsagkozis and Eva-Mari Olofsson.

Local program committee:

Kaisa Sunela, Juha Kiiski, Toni-Karri Pakarinen, Tiina Lyly-Yrjänäinen, Hanna Mäenpää, Sanna Huovinen and Anna Hyvärinen.

Program committee for Nurses and Physiotherapists:


Stine Næss, Annica Pettersson, Helene Jochims Mortensen, Merethe Lia Johansen and Lotta Våde.

Next SSG meetings:

The 27th Working Group Meeting of the SSG, December 5–6, 2022, Malmö. 41st Plenary Meeting of the SSG will be determined.

Contents

Conference venue	2
Preface Preface	
Program responsible	
SSG/EURACAN workshop on desmoid tumors	
Tuesday April 26	7
SSG Plenary meeting	
Tuesday April 26 (joint sessions with Nurses & Physiotherapists)	8
Wednesday April 27	10-12
Thursday April 28 (joint sessions with Nurses & Physiotherapists)	14-15
SSG Nurses	
Tuesday April 26 (joint sessions with doctors/scientists)	8
Wednesday April 27	16–17
Wednesday April 28 (joint sessions with doctors/scientists)	14–15
SSG Physiotherapists	
Tuesday April 26 (joint sessions with doctors/scientists)	8
Wednesday April 27	18–19
Thursday April 28 (joint sessions with doctors/scientists)	14-15
Social program	20
Notes	24



SSG/EURACAN workshop on desmoid tumors

Tuesday April 26

07.30-08.00	Registration (outside the conference rooms, 1^{st} floor) Exhibition stand & Coffee stations (Conference room 3 & 4, 1^{st} floor)
08.15-14.30	Place: Conference room 1&2 (1st floor) Chairmen: <i>K. Boye, Oslo, J. Kiiski, Tampere</i>
08.15	Introduction and practical information
08.30	Pathological aspects. P. Rissler, Lund
09.00	Radiological challenges. A. Lücke, Aarhus
09.30	When to operate? J. Kiiski, Tampere
10.00-10.30	Coffee break
10.30	Role of radiotherapy. K. Santti, Helsinki
11.00	Role of high-intensity focused ultrasound (HIFU). R. Blanco, Turku
11.30	The dilemma of medical treatment. A. Krarup-Hansen, Herlev
12.00-13.00	Lunch
13.00	Desmoid tumors in association with FAP. S. Stacchiotti, Milan, Italy
13.30	Cases to be discussed
14.25	Closing remarks

Tuesday April 26

14.15-15.30	Advocacy Group Meeting (with invitation only) Place: Conference room 7 (2^{nd} floor)
15.00-15.45	Registration (outside the conference rooms, 1^{st} floor) Exhibition stand & Coffee stations (Conference room 3 & 4, 1^{st} floor)
Joint session	with physicians, scientists, nurses and physiotherapists
16.00-16.10	Welcome and introduction by Akmal Safwat, chairman of SSG. Place: Conference room 1 $\&$ 2 (1st floor)
16.10-18.00	Session I: Fusion sarcomas Chairman: J. Kanerva, Helsinki, A. Safwat, Aarhus
16.10 F	R Pathology of fusion sarcomas. M. Miettinen, NIH, USA
16.30 F	R Using neomorphic features of fusion oncogenes in pediatric sarcomas for target therapy and diagnostics. T. Grünewald, Heidelberg, Germany
16.50	CIC-rearranged sarcoma and diagnostic challenges. Proffered paper. <i>J. Tuominen, Turku</i>
17.00–18.00	General assembly SSG members only
19.00	Social program (see separate section on page 20)


The bus will leave at 18.30

R= Remotely speach



Wednesday April 27

07.30-08.30	Registration (outside the conference rooms, 1st floor) Exhibition stand & Coffee stations (Conference room 3 & 4, 1st floor)
08.30-18.00	Session with doctors and scientists Place: Conference room 1 & 2 (1st floor)
08.30-10.00	Session II: Immunotherapy in sarcoma: is it working? Chairmen: <i>A. Papakonstantinou, Stockholm, N. Junker, Herlev</i>
08.30	The history and concepts of immunotherapy. N. Junker, Herlev
09.00	Sarcoma immunotherapy: recent clinical results. K. Boye, Oslo
09.30	Tumor microenvironment as predictive of immunotherapy. M. Ehnman, Stockholm
10.00-10.30	Coffee break
10.30-12.30	Session III: Sarcoma radiotherapy Chairmen: <i>C. Linder-Stragliotto, Stockholm, P. Lindholm, Turku</i>
10.30	Brachytherapy of bladder sarcomas. J. Stenman, Stockholm
11.00	Radiotherapy of pediatric sarcomas. H. Mandeville, London, The UK
11.30	Late complications of radiotherapy. <i>P. Lindholm, Turku</i>
12.00	Proton therapy. A. Safwat, Aarhus
12.30-13.30	Lunch
13.30-15.00	Session IV: Benign soft tissue and bone lesions Chairmen: O-J. Norum, Oslo, A. Safwat, Aarhus
13.30	Introduction and problem formulation. O-J. Norum, Oslo
13.40	Role of surgery. <i>P. Tsagkozis, Stockholm</i>



14.00	D. Goplen, Bergen
14.20	Role of medical treatments. S. Stacchiotti, Milan, Italy
14.50	Sclerotherapy of aneurysmal bone cysts with poliodocanol. Proffered paper. K. Weber, Copenhagen
15.00	Coffee break
15.30-17.00	Session V: Sarcoma related research Scandinavia Oral presentations of PhD protocol ± preliminary results.
	Chairmen: T. Baad-Hansen, Aarhus, K. Francis Andersen, Copenhagen
15.30	Chairmen: <i>T. Baad-Hansen, Aarhus, K. Francis Andersen, Copenhagen</i> Improving the treatment of soft tissue sarcomas of the extremities and trunk wall. A. Arentze Pohly Thorn, Copenhagen

Continues on next page -

Wednesday April 27

15.50	Measuring functional outcome in upper extremity soft tissue sarcoma: Validation of the Toronto Extremity Salvage Score and the QuickDASH patient reported outcome instruments. J. Repo, Tampere
16.00	A national prospective observational study of Circulating tumor DNA and Quality of life in Sarcomas- CIRQUESARC. J. Vitfell-Rasmussen, Herlev
16.10	Personalized Surgery – introducing medical 3D print technology in orthopedic oncology. A. Bertoli Borgognoni, Aarhus
16.20	Dual LAG-3 and PD-1 Blockade in Combination with Neoadjuvant Radiotherapy in Undifferentiated Pleopmorphic Sarcoma: A Prospective Phase 2 Trial. F. Sundbye, Copenhagen
16.30	Chordoma: Treatment Pattern and Survival – Population-Based Analysis of Rare tumor. F. Sundbye, Copenhagen
16.40	Translation, validation, and comparison of Patient-Reported outcomes Measurement Information System (PROMIS) in a clinical sarcoma setting. <i>S. S. Freund, Aarhus</i>
16.50	Closing remarks
19.00	Social program (see separate section page 20)

We will all meet in the lobby at 18.30!



S.K. Kjartansdottir, Gothenburg

Thursday April 28

	Exhibition stand & Coffee stations (Conference room 3 & 4, 1st floor)	10.30-11.00	Coffee break
08.30-15.10	Joint session with physicians, scientists, nurses and physiotherapists Place: Conference room 1&2 (1st floor)	11.00-13.00	Session VII: Registration and management of acute and late complications of cancer treatment Chairmen: K. Sunela, Tampere, S. Næss, Oslo
08.30-10.30	Session VI: New techniques and innovations in orthopedic oncology. Chairmen: J. Nieminen, Tampere, M. Mørk Petersen, Copenhagen	11.00	Survival care plan. A. Auranen, Tampere
08.30	Navigation improves oncological outcome of pelvic sarcomas? M. Laitinen, Helsinki	11.20	Geriatric assessment in elderly sarcoma patients. K. Lehtomäki, Tampere
08.50	How can Al help orthopedic oncologists in the future?		R Late complications of anthracycline therapy. T. Meinander, Tampere
09.10	J. Nieminen, Tampere Robotics in arthroplasty. M. Junnila, Tampere	12.00	Late complications and survival of soft tissue sarcoma patients after adjuvant treatments – a single tertiary centre experience. Proffered paper.
09.30	3D-print in orthopedic oncology. T. Baad-Hansen, Aarhus	12.10	A. Koivisto, K. Sunela, Tampere Genetic complexity and relevance of DNA repair in malignant
09.50	Periprosthetic infections after mega prosthesis reconstruction result in high risk of amputation and persistent infection. Proffered paper.		peripheral nerve sheath tumors. Proffered paper. M. Høland, Oslo
	C. Berger, Gothenburg	12.20	Closing remarks
10.00	Evaluation of tumor-prostheses over time. Complications, functional	12.30-13.30	Lunch
reconstruction in orthopedic oncologic cor	outcome, and comparative statistical analysis after resection and reconstruction in orthopedic oncologic conditions on the lower	14.00-15.30	Session VIII: GIST Chairmen: T. Hølmebakk, Oslo, M. Eriksson, Lund
	extremities. Proffered paper. C. Holm, Copenhagen	13.30	R Adjuvant therapy of GIST. H. Joensuu, Helsinki
10.10	Low rates of local relapse after surgery of high-grade soft tissue sar- coma operated with generous wide margins without radiotherapy: A 30-year follow-up study of a treatment protocol based on anatomy	14.00	Therapy of metastatic disease & new drugs. M. Eriksson, Lund
	and metric surgical margins from the sarcoma group of Helsinki university Hospital. Proffered paper.	14.30	Surgery of metastatic disease. J. Åhlen, Stockholm
	J. Lemma, Helsinki	15.00-15.10	Closing remarks
10.20	A retrospective study of 64 patients with angiosarcoma treated at Sahlgrenska University Hospital during 2000 – 2020 analysing epidemiology, treatment and outcome. Proffered paper.		SSG chair

R = Remotely speach

SSG Nurses

Wednesday April 27

07.45–8.20 Registration (outside the conference rooms, 1st floor)
Exhibition stand & Coffee stations (Conference room 3 & 4, 1st floor)

08.30–16.30 Nurses session
Place: Conference room 6 (2nd floor)

08.20 Welcome and logistics! S. Næss, Oslo

 ${\bf 08.30-10.30}\quad Session\ I-Next\ generation\ communication$

Chairmen: A. Pettersson, Umeå, S. Næss, Oslo

08.30 How nurses can communicate through social media.

L. Våde, Kreftkompasset, Oslo

09.00 The PRO Sarcoma project – Use of patient reported outcomes in

routine daily practice at Sarcoma Units in Denmark.

H. Mortensen, S. K. Christensen, Herlev

09.30 The Norwegian Sarcoma Patient Organization and our work.

C. M. Nilsen, Patient Organization Sarkomer, Oslo

10.00 The importance of social network for adolescents diagnosed

with cancer – how can the nurse meet the needs?

H. Bøaseth. Oslo

10.30-11.00 Coffee break

11.00 – 16.30 Joint session with physiotherapists

Place: Conference room 6&7 (2nd floor)

11.00 - 13.00 Session II - Rotationplasty

Chairmen: S. Næss, Oslo, H. Mortensen, Herlev

11.00 Rotation plasty as an alternative, how to give information

- A case report.

H.Bøgseth, I. T. Eidsaae, Oslo

11.30 Rotationplasty: Treatment indications, surgical technique and

preparation of the surgical team.

O-J. Norum, Oslo

12.00 Rehabilitation from a prosthetist's perspective.

T. Snare, Oslo



12.30-14.00 Lunch

14.00 – 15.30 Session III – Recurrence, a holistic approach Chairmen: S. Næss, Oslo, S. Ludvigsen, Oslo 14.00 Sarcoma recurrences: To treat or not to treat – that is the question. M. Eriksson, Lund 14.30 Do we overtreat our patients? A. Pettersson, Umeå 15.00 My story – Living with GIST.

A. Jahr, Patient Organization Sarkomer, Oslo

15.30-16.00 Annual meeting

19.00 Social program – see separate section (page 20)

We will all meet in the lobby at 18.30!

SSG Physiotherapists

Wednesday April 27

08.00–08.30 Registration (outside the conference rooms, 1st floor)
Exhibition stand & Poster exhibition (Conference room 3 & 4, 1st floor)

08.20-16.30 Physiotherapists session

Room: Conference room 7 (2nd floor)

08.20 Welcome!

S. Ludvigsen, Oslo

08.30-10.30 Physiotherapist's session

Chairman: S. Ludvigsen, Oslo

08.30 Children with sarcoma – Case

E. Frisk, Stockholm

08.50 Pelvic sarcoma – What are the options?

J. Thorkildsen, Oslo

09.30 Cases/Discussion

09.50 Cases/Discussion

10.15 Cases/Discussion

10.30-11.00 Coffee break

11.00-16.30 Joint session with nurses

Room: Conference room 6&7 (2nd floor)

11.00-13.00 Session II - Rotationplasty

Chairmen: S. Næss, Oslo, H. Mortensen, Herlev

11.00 Rotation plasty as an alternative, how to give information

– A case report.

H.Bøgseth, I. T. Eidsaae, Oslo

11.30 Rotationplasty: Treatment indications, surgical technique,

and preparation of the surgical team.

O-J. Norum, Oslo

12.00 Rehabilitation after rotationplasty.

S. Ludvigsen, Oslo

12.30-14.00 Lunch



14.00-15.30 Session III Recurrence, a holistic approach

Chairmen: S. Næss, Oslo, S. Ludvigsen, Oslo

14.00 Sarcoma recurrences: To treat or not to treat – that is the question.

M. Eriksson, Lund

14.30 Do we overtreat our patients?

A. Pettersson, Umeå

15.00 My story – Living with GIST.

A. Jahr, Patient Organization Sarkomer, Oslo

15.30-16.30 Annual meeting

19.00 Social program (see separate section page 20)

We will all meet in the lobby at 18.30!

Social program

Tuesday April 26

18.30 Departure from conference hotel (with bus)

19.00 Dinner at restaurant Näsinneula

Wednesday April 27

18.40 Departure from conference hotel (walking distance)

19.00 "Get together evening" at City Town Hall





The Scandinavian Sarcoma Group thanks our sponsors for their support to the 40th SSG Congress




























FIND THEIR PERSONALIZED PATH

Discover a way forward for your patients' cancer treatment plans – using powerful insights from Foundation Medicine's comprehensive genomic profiling services





>400

GENES DNA AND RNA

Integrated DNA and RNA sequencing helps identify common, rare, and novel gene fusions and rearrangements.*

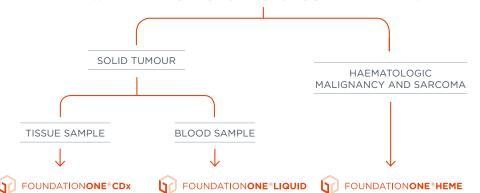


Reports TMB and MSI, which can help to inform the use of inmunotherapies.



Supports treatment selection and personalises sarcoma patients treatment plans.

WHAT TYPE OF TUMOR DOES YOUR PATIENT HAVE?



M-FI-00002575

*He et al. Blood (2016) Jun 16;127(24):3004-14

FOUNDATION MEDICINE®





Coxa Hospital for Joint Replacement

Coxa is Finland's only hospital specialized in joint replacement, where over 6000 joint replacement operations are carried out annually. Coxa is among the units performing the most impressive knee and hip joint replacement surgeries in Europe. From an international perspective, patient satisfaction and safety at Coxa are excellent and the number of medical injuries is approximately 50% lower than in the other Finnish hospitals.

The main goal of Coxa is to provide its patients with the best possible treatment and help them return to living active everyday life. With the help of individual, high-quality treatment based on research evidence, we are able to offer our patients a new opportunity to enjoy mobility.

Hospital for Joint Replacement



•	
•	

•	
•	

Solo Sokos Torni Hotel

Ratapihankatu 43 33100, Tampere Phone: +358 0300 870 030 Torni.tampere@sokoshotels.fi

Scandinavian Sarcoma Group **SSG** secretariat

Lund University Institution of Clinical Sciences Division of Oncology Kamprad 5th floor, Barngatan 4 SE-221 85 Lund E-mail: Eva-Mari.Olofsson@med.lu.se ssg@med.lu.se www.ssg-org.net

